TELE CONFERENCE 17 NOV 2016 SANTA FE

TODAY'S AGENDA

SANTA FE

- Q3 highlights
- Market trends
 - Europe
 - Asia
 - Australia
 - Americas
- Strategy update
- Full-year outlook
- Q&A session

Disclaimer

The outlook for 2016 reflects management's expectations of future events and must be viewed in the context of the business environments and currency markets, which may cause actual results to deviate materially from those projected by Santa Fe Group A/S.



Martin ThaysenGroup CEO



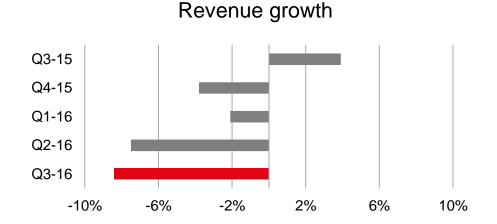
Christian Møller Laursen Group CFO

Q3 HIGHLIGHTS

Growth rates stated in local currencies

SANTA FE

- Strategic initiatives on track: Fix the Core, new core technology, building growthenabling capabilities
- 8.4% revenue decline
- SPA for sale of Records Management signed 10 Nov 2016
- Turning our focus towards the US





Moving Services



Relocation Services



Records Management

Copyright © 2016 Santa Fe Group

SOFT FINANCIAL PERFORMANCE

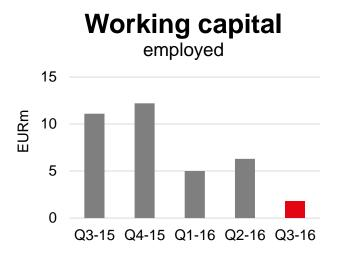


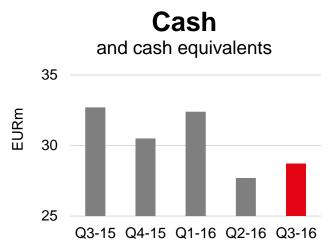
EURm	Q3 2016	Q3 2015			10.5% drop in	
Revenue	102.4	114.4			revenue – 8.4% in local currency	
EBITDA before special items	9.3	9.9				
Special items	-1.0	1.4			Restructuring and cost savings have	
EBITDA	8.3	11.3			mitigated drop in revenue	
Depreciation and amortisation	-1.6	-2.0			Singapore	
Financials, net *	-0.7	0.9			warehouse gain of EUR 2m reclassified	
Income tax	-1.6	-3.2		l		
Profit from continuing operations	4.4	7.0			Depreciations from RM assets held for	
* Including share of profit from associates					sale ceased 30.06	

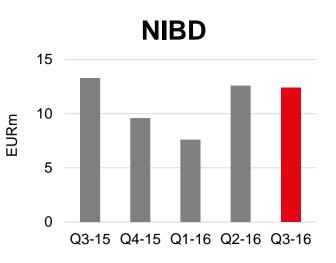
CONTINUED WORKING CAPITAL IMPROVEMENT



- Working Capital employed kept tightly managed through the peak
- Agreement to extend and amend main financing agreement signed in September 2016





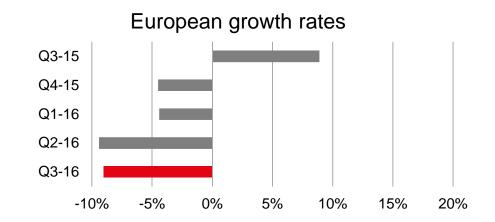


Q3 PERFORMANCE - EUROPE

Growth rates stated in local currencies



- 9% revenue decrease overall
 - 12% decline in Moving Services
 - 12% increase in Relocation Services
 - UK and UK customers remain impacted by uncertainty from the "Brexit" referendum
 - Reduced activity in Germany
- EBITDA of EUR 5.6m (5.5m)
 - Cost savings and restructurings drive performance improvement
 - Margins in Germany below expectations
 - Further cost reductions in progress through off-shoring



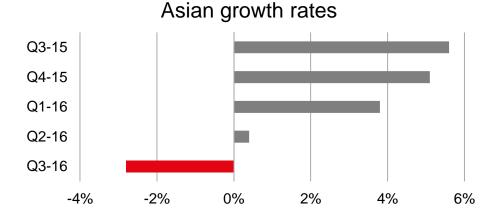


Q3 PERFORMANCE - ASIA

Growth rates stated in local currencies



- 2.8% revenue decline overall
 - 5% decline in Relocation Services and 5% decline in Moving Services
 - Continued decline in China
 - 13% growth in Records Management
- EBITDA of EUR 6.7m (6.8m)
 - Higher warehouse rental for Records Management in Hong Kong as of 1 January 2016





Q3 PERFORMANCE – AUSTRALIA

Growth rates stated in local currencies

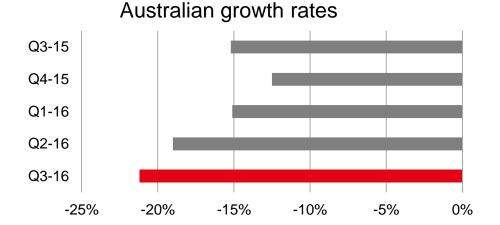


21% revenue decline

- Low activity level from corporate and governmental customers
- Consumer market recovering
- Ramp-up from new key customer secured in Q2 below expectations

EBITDA of EUR -1.4m (-1.6m)

- Restructuring programme successfully completed during Q2
- Capacity sharing agreement with Kent Removal Services to lower operational costs
- Re-energizing Sales organization





Q3 PERFORMANCE - AMERICAS

SANTA FE

Growth rates stated in local currencies

- New CEO for Americas in position
- Priorities for next 12 months:
 - Build operational capabilities in US
 - Secure growth for US activities and from US-based multinationals
 - Scan the market for structural growth opportunities
- EBITDA of EUR 0.2m (0.2m)
 - Americas now also contributing to Group costs
 - Focus on top line growth and strengthening service capabilities



SETTING UP SANTA FE FOR GROWTH



2015-16

Lay the Foundation

- Fix the Core moving business
- Build growth-enabling capabilities; recruit top talent
- Implement new technologies
- Optimize financial and operational processes
- Bring strategy to life for employees

2017-2018

Next Level Growth

- Leverage efficiencies and scale
- Return to growth
- Increase RAMS and IMMS share of market
- Scale up enabling functions
- Develop next-level leadership and talents

2019-20

Industry Leader

- Add new markets and segments
- Take market shares
- Constant above-market growth
- Large-scale operations
- Outperform competition

STATUS OF 2016 STRATEGIC PRIORITIES



Targeted milestones	Achieved	What's next
---------------------	----------	-------------

Complete restructuring in Australia

Completed. 9 branches closed, off-shoring

Fix The Core Drive cost efficiencies in Asia and Europe

Clustering countries, streamlining, restructuring

Offshoring of backoffice functions Further cost reductions and efficiency gains

Implement tighter credit policy and procedures

Working capital employed reduced to EUR 2m

Implement contracts and processes

Implement new global procurement contracts

Tenders and revised operating models in implementation

Technology Complete Phase 0 of Core Technology

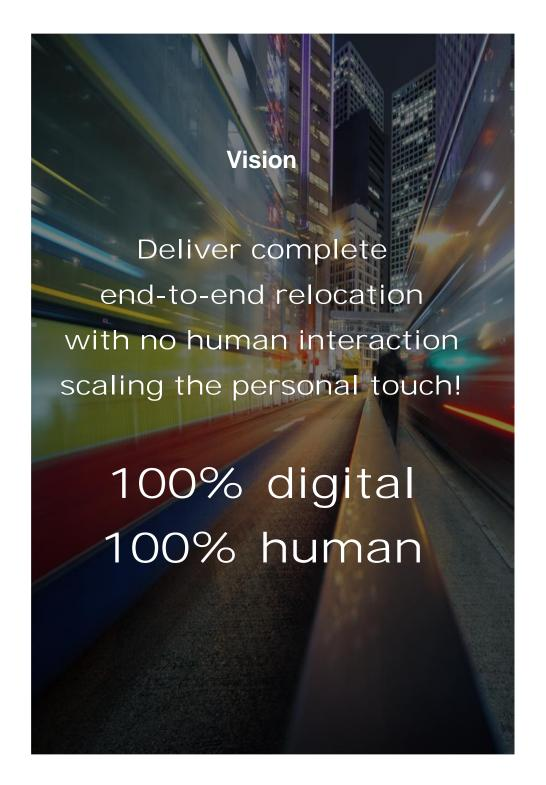
Phase 0 complete, Phase 1 launched

Deliver phase 1; plan future phases

STATUS OF 2016 STRATEGIC PRIORITIES



Targeted milestones **Achieved** What's next Prioritization of Implement Key Account Programme live, developsales efforts ment plans in motion Programme Grow Accelerate RAMS Expand core capabilities Specialists resources Relocation and IMMS business in RAMS and IMMS added **Services 2020 STRATEGY** New software Pipeline strengthened, Grow RAMS and IMMS solutions few contract wins Buy out JV Partner of Complete process Sino Santa Fe (China) Other Discussions ongoing initiatives Exit Thai & Chinese non-**Explore options** strategic joint-ventures







- The customer at the centre of our CORE technology architecture
- Full visibility to and for Corporate Clients (HR),
 Assignees and Consumers
- Enhance the Assignee Experience by engaging them in the most meaningful way for them – with 24/7 availability
- Enable the use of data to leverage predictive analytics to enhance our service offering
- Enable focused personal customer service when the Assignee wants it and needs it
- Leverage data and (predictive) analytics to develop and enable our value proposition to Corporate Clients HR and Mobility Functions
- State-of-the-art system and data security

FULL-YEAR OUTLOOK SHARPENED



2016 Outlook	Comments	2015 EUR m
Revenue: EUR 325m - 345m (previously EUR 320m – 350n	Precision on outlook with only two months remaining n)	373.6
EBITDA before special items: In the low end of previous range EUR 10 – 14m	 Performance in general tracking according to plan Margins in Germany and Australia below expectations UK not expected to recover from Brexit in Q4 	10.2
Special items: EUR 12m positive (previously EUR 13m)	 Including Records Management divestment gain Higher restructuring cost in Europe 	-0.7

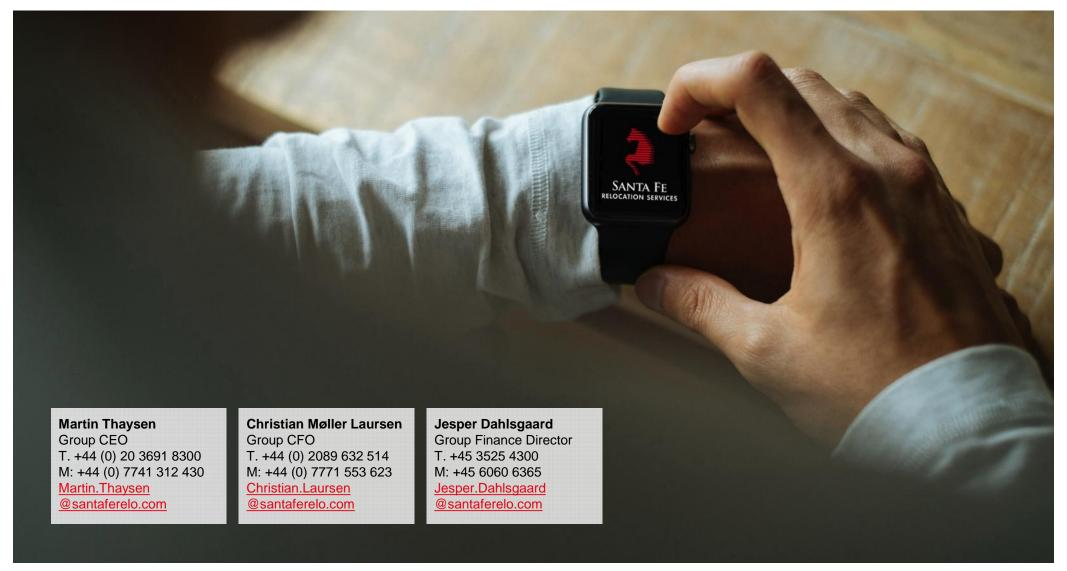
Outlook for the remainder of the year is heavily dependent on the December peak season for relocations in Australia and generally sensitive to currency fluctuations, etc.

Closing of Records Management divestment may only happen in Q1 2017



QUESTIONS, PLEASE





ADDITIONAL INFORMATION

